

BREAKER MODEL

125 IQ

ANTI BLANK-FIRING FEATURE

Piston and Cylinder Design

With our specially designed piston and cylinder, the breaker is prevented from blank-firing. This way, the tie-rods, bushings, retainers and the tools lifetime is prolonged. With this, the maintenance costs are lowered and the breaker is able to work for longer durations in tough excavation sites like stone quarries and marble quarries. The anti blank-firing feature guarantees that the operator will work safely and efficiently.

MORE DURABLE

C-Type Chassis

Its outer design is completely different and is supported with wearing-resistant Hardox® plates. C-type housing provides maximum durability even in the toughest conditions.

Wearing Plates

Our breakers have longer lifetimes thanks to their highly resilient tall type wearing plates which were specially designed for the toughest operating conditions.

Dual Retainers

Dual retainer design makes sure that the tool impacts with more balance.

MORE RELIABLE

Minimum Vibration

Minimum vibration and maximum performance with our excellent impact absorbant vibration buffers and polyurethane-covered tie-rods.

Membrane and Accumulator

With its highly resilient accumulator and membrane, our breakers impact with the same energy on every single stroke, thus providing maximum efficiency even when working on the hardest materials.

Hydraulic Cushioning

In addition to the anti blank-firing feature, hydraulic cushioning protects the excavator by increasing the durability of the breaker.













TECHNICAL INFORMATION

125 IQ

Operating weight (a) kg	1300	
Oil Flow I/min	80~130	
Impact Rate (b) bpm	460~760	
Operating Pressure (c) bar	135~140	
Input power (d) kW	18~30.3	
Relief Pressure bar	200	
Back Pressure Max. bar	8	
Tool Diameter mm	115	
Noise Level (e) LWA (dB)	127	
Carrier Weight (f) t	16~22	

(a) It includes the approximate weight of the breaker, bracket, standard tool and hose weights.

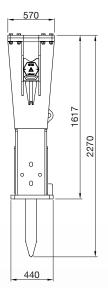
(b) Actual impact frequency depends on the oil flow, oil viscosity, temperature and the material to be broken.

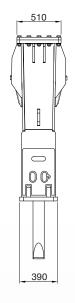
(c) Actual pressure depends on the oil flow, oil viscosity, temperature, material to be broken and the return pressure.

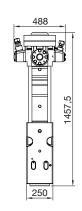
(d) Input power directly effects fuel consumption. Low input power (kW) requirement

means low fuel consumption. (e) Guaranteed sound power testing results according to directive 2000/14/EC (Guaranteed dB(A)=Measured Value +3 dB).

(f) If the carrier machine is out of the optimum range, ask the carrier machine manufacturer for allowed attachment weight.









TOOL PROPERTIES

	Pyramid	Moil	Chisel	Blunt
Operating Principle				
Key Properties	Breaking in four directions General demolition	Breaking in all directions Suitable for general use	Breaking in two directions Suitable for general purpose by demolition	Good energy transfer Demolition – Impact breaking

SPECIAL TOOLS





















